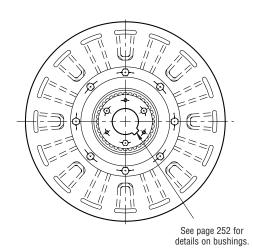
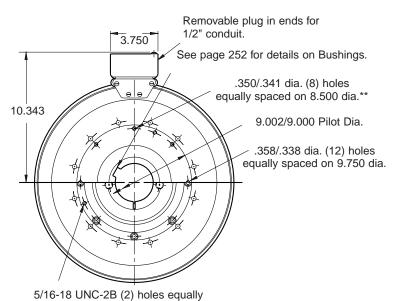
Clutch Coupling, Hi-Torque

SFC-1525 H.T. Flange Mounted



ARMATURE VIEW



FIELD VIEW

spaced for removal of rotor from hub.

Customer Shall Maintain:

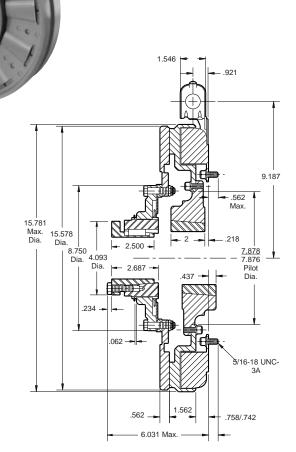
- 1. Concentricity of field mounting pilot diameter with rotor mounting shaft within .006 T.I.R.
- 2. Squareness of field mounting face with rotor mounting shaft within .006 T.I.R. measured at field mounting bolt circle.
- 3. Rotor mounting shaft concentric with armature mounting shaft within .006 T.I.R.
- 4. Angular alignment of shafts within 1/2 degree.

When Hub is Furnished by Customer:

Rotor mounting pilot diameter must be concentric with rotor mounting shaft within .006 T.I.R.







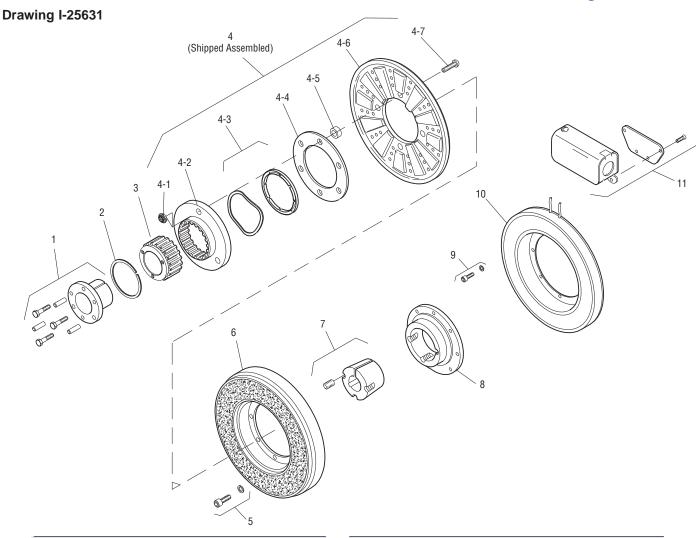
- *Mounting holes are within .010 of true position relative to pilot diameter.
- **Mounting holes are within .008 of true position relative to pilot diameter.

| Armature Shaft | .750 – 2.687 |
|------------------|--------------|
| Rotor Shaft | .937 – 3.000 |
| Static Torque | 1,350 lb.ft. |
| Maximum Speed | 2,000 rpm |
| Standard Voltage | D.C. 6, 90 |
| | |

All dimensions are nominal unless otherwise noted.

Information on inertia and weights begins on page 239. Coil data is on pages 250 and 251.

SFC-1525 H.T Flange Mounted.



| Item | Description | Part Number | Qty. | |
|------|---|----------------------|------|--|
| 1 | Bushing* | | 1 | |
| | 3/4" to 2-11/16" Bore | 180-0026 to 180-0057 | | |
| 2 | Retainer Ring | 748-0005 | 1 | |
| 3 | Splined Hub | 540-0064 | | |
| 4 | Armature & Splined Adapter 5204-111-004 1 | | | |
| 4-1 | Locknut | 661-0004 8 | | |
| 4-2 | Splined Adapter | 104-0011 1 | | |
| 4-3 | Autogap Accessory | 5323-101-002 1 | | |
| 4-4 | Retainer Plate | 686-0003 1 | | |
| 4-5 | Spacer | 748-0333 8 | | |
| 4-6 | Armature | 5324-111-034 1 | | |
| 4-7 | Screw | 797-0342 8 | | |
| 5 | Mounting Accessory | 5321-101-002 2 | | |
| 6 | Rotor | 5204-751-001 1 | | |
| 7 | Bushing* | 1 | | |
| | 15/16" to 3" Bore | 180-0223 to 180-0256 | | |
| 8 | Rotor Hub | 540-0004 | 1 | |
| 9 | Field - Inside Mounted | | | |
| | 90 Volt | 5204-451-006 | | |

| Item | Description | Part Number | Qty. |
|------|---------------------------|--------------|------|
| 10 | Mounting Accessory - I.M. | 5321-101-001 | 2 |
| 11 | Conduit Box | 5200-101-012 | 1 |

How to Order:

- 1. Specify Bore Size for Item 1.
- 2. Specify Bore Size for Item 7.
- 3. See Controls Section.

Example:

SFC-1525 Clutch Coupling, Hi-Torque, per I-25631 - 90 Volt

2" Bore (Item 1), 2-1/2" Bore (Item 7)

These units, when used in conjunction with the correct Warner Electric conduit box, meet the standards of UL508 and are listed under guide card #NMTR, file #59164. These units are CSA certified under file #LR11543.

*See page 252 for specific part numbers.

Refer to Service Manual P-207.